





SIMPLY

Sour Cherry

ICED MATCHA RECIPE



Ingredients

-  1 scoop (8g) Simply Matcha Green Tea Blend
-  2 pumps (15ml) Simply Sour Cherry & Plum Winter Warmer
-  Milk
-  Ice

Instructions

- 1 Add the sour cherry & plum syrup to a glass of ice.
- 2 Combine your matcha powder with a small amount of milk and whisk.
- 3 Add milk to your glass with ice and syrup.
- 4 Top with the matcha mix and stir.

Find more recipes
at www.ibcsimply.com

